

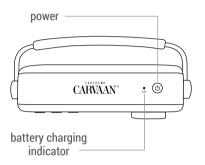


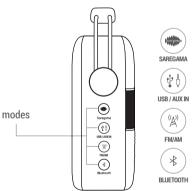
CARVAAN®

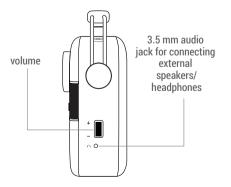
USER MANUAL

PUNJABI ਪੰਜਾਬੀ

BUTTONS & PORTS ON SAREGAMA CARVAAN







Full battery charge time: 2-3 hours; Battery usage: Approximately 5 hours once the battery is fully charged

To choose a mode, press the corresponding mode button on the unit/ remote

- 1. **SAREGAMA:** 5000 pre-loaded evergreen songs categorized into Artistes, moods & Bollywood; this is the default mode on first power on/reset
- 2. **USB*/ AUX IN:** Plug in a USB into the USB port on Carvaan to enjoy your personal collection of songs. You can also connect an Aux cable in the Aux IN port on the back panel of Carvaan to play songs from your phone/tablet. Press the mode button to switch between USB and Aux In
- 3. FM/AM**: Listen to local FM/AM stations. Press the mode button to switch between FM and AM

FM frequency: 87.5 to 108 MHZ AM frequency: 520 to 1710 KHZ

Note: We recommend that you do not put the unit on charge while listening to FM/AM as it will interrupt the signal

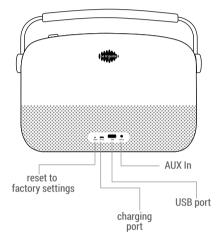
4. **BLUETOOTH*****: Pair your mobile phone / tablet with Carvaan. Enjoy songs stored on your personal device on Carvaan speakers

*support for USB 2.0

**AM station will play as per broadcast timings

***support for BT version 4.1





SAREGAMA CARVAAN APP

Download the 'Saregama Carvaan' app from the Apple / Android store to enjoy a host of free and subscription based services.

Free services – Use the app to find a song, create playlists to playout on your Carvaan unit.

Note: To use the app, press the 'Saregama mode' button on Carvaan. Connect the app & Carvaan using Bluetooth on your phone/tablet.

Subscription services - Subscribe to the app and listen to the songs on your phone/tablet without being connected to the Carvaan unit


Refer to the enclosed insert for steps on how to connect the app and Carvaan unit.

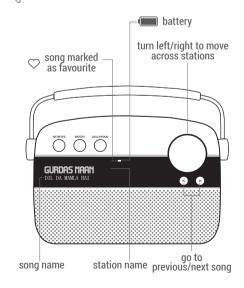




Choose a category in Saregama Mode

- 1. Artistes: 20+ music station dedicated to legendary singers like Gurdas Maan, Kuldeep Manak, Mohd. Saddiq, Amar Singh Chamkila, Lal Chand Yamla Jatt, Surinder Kaur, Narinder Biba, Jagjit Singh, Alam Lohar & many more
- 2. Moods: 5+ music station dedicated to themes like Path, Shabad/Keertan, Lok Geet, Geet Shagna De, Virsat E Punjab, Sad, Romantic, Happy and others
- **3. Bollywood:** 20+ music station dedicated to artistes like Lata Mangeshkar, Kishore Kumar, Asha Bhosle, Mohammed Rafi, Mukesh, S.D. Burman, R.D. Burman, Laxmikant-Pyarelal & many others





Choose your preferred category in Saregama mode BULLAMUUL favourite + increase volume next station \bigcirc decrease volume previous station play/pause ▶II K 'N previous song next sona (A) 14441 FM/AM mode Saregama mode * BT mode USB / AUX IN

SAFETY HANDLING

1. CARE FOR PRODUCT

- a. Keep Carvaan away from dust and excessive heat (heat registers, stoves etc.)
- b. Prevent spillage of water or any other liquid as this can cause failure of Carvaan or could prove to be a potential fire hazard
- c. Clean the unit with a dry cloth only
- d. Do not walk on or pinch the power cord close to the plug
- e. Do not immerse Carvaan or the remote into
- f. Remove the remote battery when it is not used for longer duration
- g. Do not mix different brands or types of batteries in the remote

2. CARE FOR BATTERY

- a. Do not expose the battery to heat sources greater than 60°C
- b. Recycle or dispose the battery when essential. Please ensure proper battery handling and disposal methods

To replace the remote control battery:

- 1. Open the battery compartment
- 2. Insert a fresh CR2025 battery with the correct polarity (-/+)
- 3. Close the battery compartment
- 4. Discard the used battery
- c. Do not subject the battery pack to a mechanical shock
- d. In the event of a battery leak, do not allow the liquid to come in contact with the skin or eyes. If contact has been made, wash the affected area with water and seek medical advice
- e. For prolonging battery life, avoid discharging the battery completely

3. OTHERS

- a. Use attachments/accessories as specified by the manufacturer
- b. Please contact an authorized service center for any repair/ servicing requirements or call the toll free no. 1800-102-7799

Waste electrical products should not be disposed of with household waste. Please follow disposal and recycling instructions issued by the concerned local authority.

WARRANTY OVERVIEW

Carvaan comes with a 1 year Warranty on all parts, excluding accessories. This includes servicing/repair or replacement of damaged parts.

The warranty does not apply and does not cover the following:

- Liability for loss of data/content loaded in the product due to misuse or tampering.
- Damage caused due to force majeure events; events caused by fire, water, electrical disturbances etc.; events beyond the control of Saregama; acts of negligence or mishandling; usage for commercial, business, industrial, educational or rental purposes

WARRANTY CARD

Customer's Name: Customer's Address:	
Product Serial No.:	
Date of Purchase:	
Expiry Date:	
I accept the terms an warranty.	d conditions of the
Retailer's Name:	
Retailer's Signature/Seal:	
-	Customer's Signature

WARRANTY TYPE

Home service and carry in warranty are provided.

Home service warranty requires customers to have a technician visit their home and service the product. This type of warranty can be availed by customers living in locations where there is an authorized service center. The list of authorized service centers is available on www.saregama.com/carvaan/2018/service-center

Carry-in Warranty service requires that the Product be brought by the Customer, at his/her sole cost and responsibility, to the Authorized Dealers along with the original invoice.

Once the Product is serviced/ repaired/ replaced, the Customer shall be responsible to pick-up the Product from the concerned Authorized Dealer.

IMPORTANT LINKS

Station List & Song List: www.saregama.com/carvaan/punjabi/songlist

Detailed Warranty:

www.saregama.com/carvaan/2018/warranty

Download the "Saregama Carvaan" app from the **Apple/ Android** store.



